

DATASHEET

Silicon Planar PIN Photodiode PD70-01B/TR10



Features

- Daylight filter
- High sensitivity
- Low capacitance
- Short switching time
- Wide temperature range
- Small package
- Pb free
- The product itself will remain within RoHS compliant version.

Descriptions

• The PD70-01B/TR10 is high sensitivity, fast switching times, low capacitance, compact size, and lack of measurable degradation make it suitable for diverse applications, such as TV and appliance remote control, IR sound transmission, video recorders, and measurement and control.

Applications

- High speed photo detector
- Copier
- Elevator

Device Selection Guide

Part category	Chip Material	Lens Color
PD	Silicon	Black

1

Revision

: 3

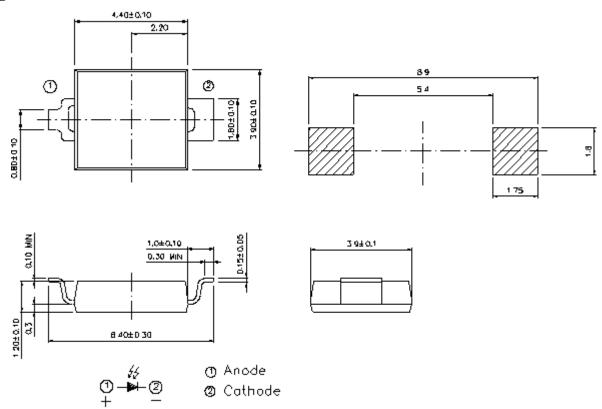
Copyright © 2013, Everlight All Rights Reserved. Release Date : 6/19/2013. Issue No:DPD- 0000161. Rev:3

www.everlight.com

Release Date: 2013-06-27 20:12:27.0

LifecyclePhase: Expired Period: Forever Expired Period: Forever

Package Dimensions



Notes: 1. All dimensions are in millimeters

2.Tolerances unless dimensions ±0.1mm

Absolute Maximum Ratings (Ta=25)

Parameter	Symbol	Rating	Units	
Reverse Voltage	V_R	32	V	
Operating Temperature	T_{opr}	-25 ~ +85		
Storage Temperature	T_{stg}	-40 ~ +85		
Soldering Temperature *1	T_{sol}	260		
Power Dissipation at(or below)	P_d	150	mW	
25 Free Air Temperature				

Notes: *1:Soldering time 5 seconds.

Release Date:2013-06-27 20:12:27.0



Electro-Optical Characteristics (Ta=25)

Parameter Parameter	Symbol	Condition	Min	Тур	Max	Unit
Rang Of Spectral Bandwidth	0.5		730		1100	nm
Wavelength Of Peak Sensitivity	P			940		nm
Short- Circuit Current	${ m I_{SC}}$	Ee=1mW/cm ² p=875nm		35		μA
Reverse Light Current	$I_{ m L}$	$Ee=1 \text{mW/cm}^2$ $p=875 \text{nm}$ $V_R=5 \text{V}$	17	25		μА
Reverse Dark Current	I_D	$Ee=0mW/cm^2$ $V_R=10V$		5	30	nA
Reverse Breakdown Voltage	V_{BR}	Ee=0mW/cm ² I_R =100 μ A	32	170		V

Revision

: 3 LifecyclePhase:

Expired Period: Forever

Release Date:2013-06-27 20:12:27.0

Typical Electro-Optical Characteristics Curves

Fig.1 Spectral Sensitivity

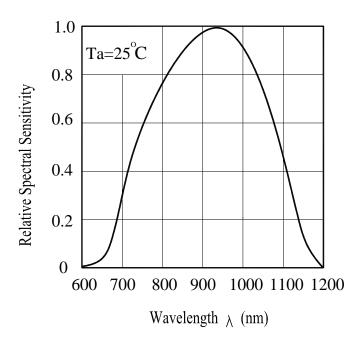
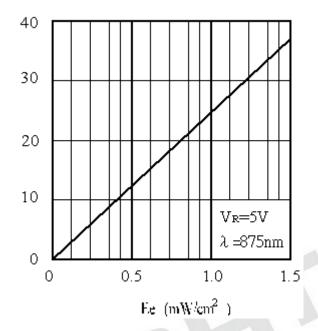


Fig.2 Reverse Light Current vs. Ee



Revision

: 3 LifecyclePhase:

Expired Period: Forever

Release Date:2013-06-27 20:12:27.0

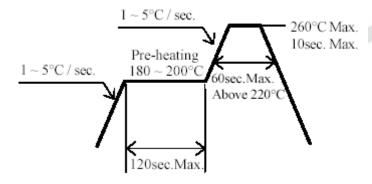


Precautions For Use

1. Over-current-proof

Customer must apply resistors for protection, otherwise slight voltage shift will cause big current change (Burn out will happen).

- 2. Storage
 - 2.1 Do not open moisture proof bag before the products are ready to use.
 - or less and 90%RH or less. 2.2 Before opening the package, the LEDs should be kept at 30
 - 2.3 The LEDs should be used within a year.
 - 2.4 After opening the package, the LEDs should be kept at 30 or less and 70% RH or less.
 - 2.5 The LEDs should be used within 168 hours (7 days) after opening the package.
 - 2.6 If the moisture absorbent material (silica gel) has faded away or the LEDs have exceeded the storage time, baking treatment should be performed using the following conditions. Baking treatment: 60±5 for 24 hours.
- 3. Soldering Condition
- 3.1 Pb-free solder temperature profile



- 3.2 Reflow soldering should not be done more than two times.
- 3.3 When soldering, do not put stress on the LEDs during heating.

Copyright © 2013, Everlight All Rights Reserved. Release Date : 6/19/2013. Issue No:DPD- 0000161 . Rev:3

3.4 After soldering, do not warp the circuit board.

5

Revision

www.everlight.com

Release Date: 2013-06-27 20:12:27.0

Expired Period: Forever

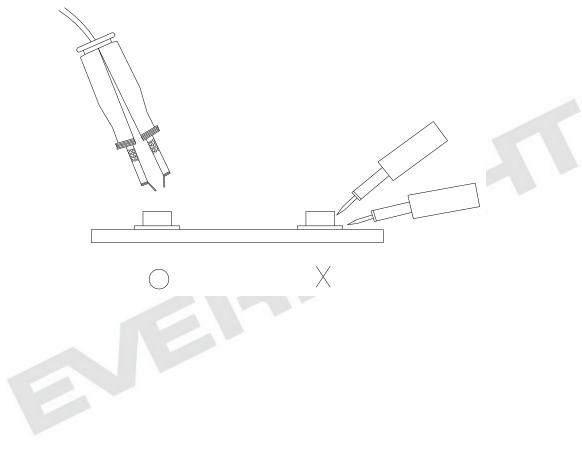
: 3 LifecyclePhase:

4. Soldering Iron

Each terminal is to go to the tip of soldering iron temperature less than 350 for 3 seconds within once in less than the soldering iron capacity 25W. Leave two seconds and more intervals, and do soldering of each terminal. Be careful because the damage of the product is often started at the time of the hand solder.

5.Repairing

Repair should not be done after the LEDs have been soldered. When repairing is unavoidable, a double-head soldering iron should be used (as below figure). It should be confirmed beforehand whether the characteristics of the LEDs will or will not be damaged by repairing.



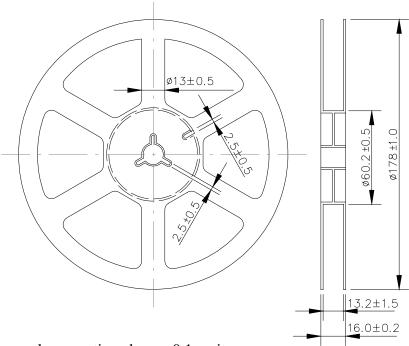
Revision

: 3

Release Date: 2013-06-27 20:12:27.0

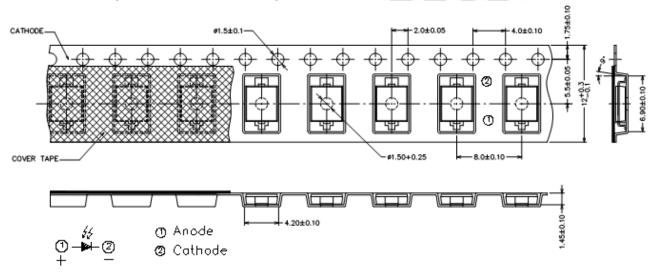
LifecyclePhase: Expired Period: Forever

Package Dimensions



Note: The tolerances unless mentioned are ±0.1, unit=mm.

Loaded Quantity Dimensions: (Quantity: 1000PCS/Reel)



Note: The tolerances unless mentioned are ±0.1, unit=mm.

1

www.everlight.com


Revision : 3 Release Date:2013-06-27 20:12:27.0

LifecyclePhase: Approved Expired Period: Forever

Copyright © 2013, Everlight All Rights Reserved. Release Date: 6/19/2013. Issue No:DPD- 0000161. Rev:3



Label Form Specification



CPN: Customer's Production Number

P/N : Production Number QTY: Packing Quantity

CAT: Ranks

HUE: Peak Wavelength

REF: Reference

LOT No: Lot Number

Notes

- Above specification may be changed without notice. EVERLIGHT will reserve authority on material change for above specification.
- 2. When using this product, please observe the absolute maximum ratings and the instructions for using outlined in these specification sheets. EVERLIGHT assumes no responsibility for any damage resulting from use of the product which does not comply with the absolute maximum ratings and the instructions included in these specification sheets.
- These specification sheets include materials protected under copyright of EVERLIGHT
 corporation. Please don't reproduce or cause anyone to reproduce them without EVERLIGHT's
 consent.

EVERLIGHT ELECTRONICS CO., LTD. Office: No. 6-8, Zhonghua Rd., Shulin Dist.,

New Taipei City 23860, Taiwan

Tel: 886-2-2685-6688

Fax: 886-2685-2699, 6897

http://www.everlight.com

Release Date: 2013-06-27 20:12:27.0

8

Revision

: 3

Copyright © 2013, Everlight All Rights Reserved. Release Date: 6/19/2013. Issue No:DPD- 0000161 . Rev:3 www.everlight.com

LifecyclePhase: Expired Period: Forever